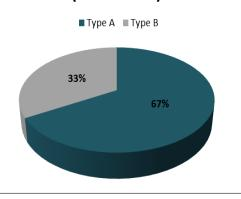
### Stark County's Influenza Weekly Report

### Week 48 (11/29/15-12/5/15)

## Influenza In Stark County by Type (2015-2016)



#### Nine Weeks into the Season

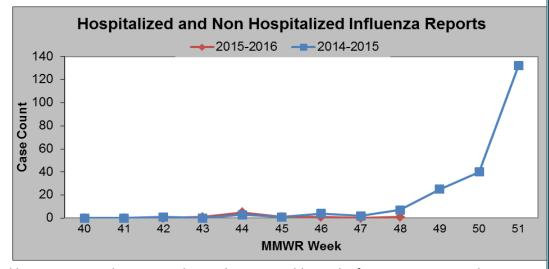
- During week 48 Stark County had zero influenzaassociated hospitalizations. The total remained at four influenza-associated hospitalizations.
- In Stark County, 50% of influenza-hospitalizations were 65 years of age or older.
- The national cumulative rate for laboratory-confirmed influenza-associated hospitalizations per 100, 000 population is still not available yet this season.
- So far this year, 378 influenza A specimens were collected and tested by public health laboratories, 17.5% subtyped as the 2009 H1N1 virus, 77.0%

subtyped as the H3 virus, and the rest were not subtyped.

- Nationally, 75 of the influenza A (H3N2) viruses collected were antigenetically characterized since October 1, 2015. Of those characterized, none were drifted (significantly different) that this year's influenza vaccine.
- Since October 1, 2015, 16 specimens have been characterized nationally as Influenza B. Nine were subtyped from the Yamagata Lineage leaving seven subtyped from the Victorian Lineage.
- During week 48, National Pneumonia and Influenza (I&P) Mortality Surveillance of all deaths reported through the 122 Cities Mortality Reporting System as due to I&P was at 6.1%. This is below the 6.6% epidemic threshold.
- Nationally, two influenza-associated pediatric deaths were reported during week 48. There have been three pediatric deaths so far this season.

#### **Graph 1:** Influenza Cases Reported to the Local Health Department.

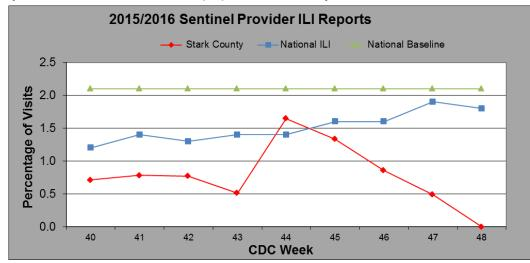
- During week 48 there was one report of hospitalized and non-hospitalized influenza. This week last year had seven reports.
- ◆ This year's reports total at nine cases. The total number of reports for this week last year was eighteen.



- \* All data presented in this weekly report are preliminary and may change as additional information is received.
- \* Multiyear averages included in this weekly report do not include the 2009/2010 H1N1 season.

#### **Graph 2:** Sentinel Provider Reported Influenza Like Illness (ILI) in Stark County.

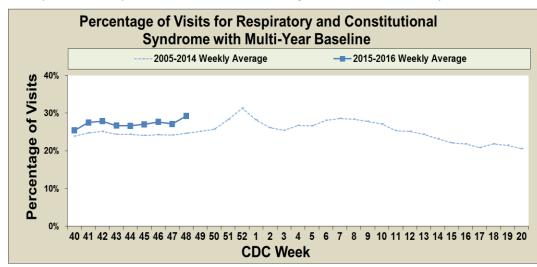
◆ Sentinel provider influenzalike illness (ILI) reports were at zero for week 48.



**Graph 3:** Emergency Department Visits for Respiratory and Constitutional Syndromes.

(Source: Health Monitoring Systems, EpiCenter, Hospital and Stat Care Patient Registration Surveillance System)

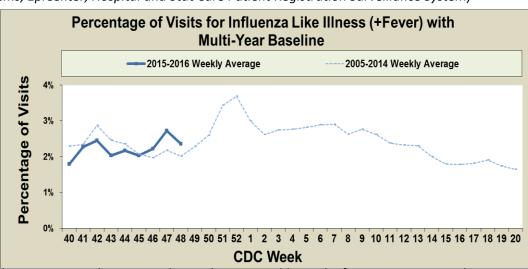
◆ ED and Stat Care visits for respiratory and constitutional syndrome slightly increased and remained above the multi-year baseline during week 48.



#### Graph 4: Emergency Department (ED) Visits for Influenza Like Illness (+Fever).

(Source: Health Monitoring Systems, EpiCenter, Hospital and Stat Care Patient Registration Surveillance System)

◆ ED and Stat Care visits for ILI + Fever decreased during week 48, but remained above the multi-year baseline.

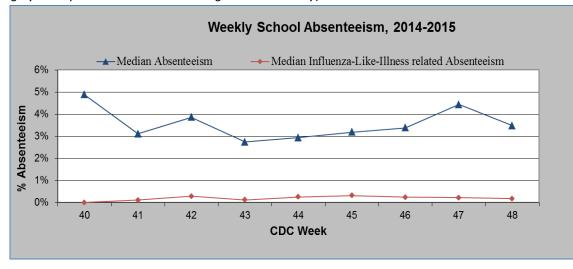


- \* All data presented in this weekly report are preliminary and may change as additional information is received.
- \* Multiyear averages included in this weekly report do not include the 2009/2010 H1N1 season.

#### **Graph 5: Stark County School Absenteeism.**

(Source: Voluntary reporting by multiple school districts throughout the county)

◆The median absenteeism for influenza-like-illness slightly decreased during week 48 and remained well below 1%.



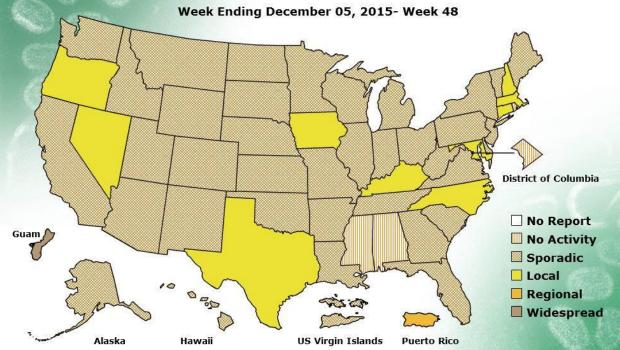
<u>Map:</u> Weekly Geographic Influenza Activity Estimates Reported by State and Territorial Epidemiologists Syndromes. (Source: Health Monitoring Systems, EpiCenter, hospital and stat care patient registration surveillance system)

◆ During week 48, Ohio continued to have sporadic influenza activity. Three states had no influenza activity reported.

# FLUVIEW



A Weekly Influenza Surveillance Report Prepared by the Influenza Division Weekly Influenza Activity Estimates Reported by State and Territorial Epidemiologists\*



- \*This map indicates geographic spread and does not measure the severity of influenza activity.
- \* All data presented in this weekly report are preliminary and may change as additional information is received.
- \* Multiyear averages included in this weekly report do not include the 2009/2010 H1N1 season.

